
7.0 x 5.0mm

# 1.8V CMOS 32.768kHz

KN



7.0 x 5.0mm Ceramic SMD

### **Product Features**

- •32.768 kHz
- •1.8V CMOS compatible logic levels
- •Low power standby mode (<  $10\mu A$ )
- •Low power active mode (<0.17mA typ.)
- Designed for standard reflow and washing techniques
- Pb-free and RoHS/Green compliant

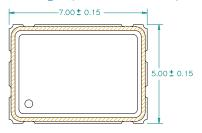
# **Product Description**

The KN Series real time clock oscillator achieves superb stability over a broad range of operating conditions. The output clock signal is compatible with LVCMOS/LVTTL logic levels. The device, available on tape and reel, is contained in a 7.0 x 5.0mm surface-mount ceramic package.

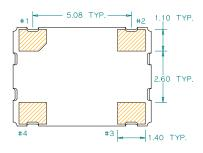
## **Applications**

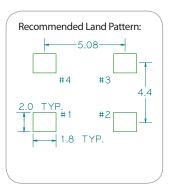
Real-Time Clock Oscillator

## Package: (Dimensions are in mm)





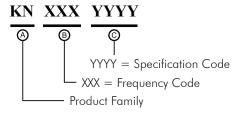




## **Pin Functions:**

Pin	Function					
1	OE Function					
2	Ground					
3	Clock Output					
4	$V_{\mathrm{DD}}$					

# **Part Ordering Information:**



Following the above format, SaRonix-eCera part numbers will be assigned upon confirmation of exact customer requirements.

SaRonix-eCera™ is a Pericom® Semiconductor company • US: +1-408-435-0800 TW: +886-3-4518888 • www.saronix-ecera.com



KN Series 1.8V CMOS kHz Crystal Oscillator 7.0 x 5.0mm

#### **Electrical Performance**

Parameter	Min.	Тур.	Max.	Units	Notes
Output Frequency		32.768		kHz	As specified
Supply Voltage	+1.71	+1.80	+1.89	V	
Supply Current, Output Enabled		0.17	0.3	mA	+1.89 VDC, 15 pF load
Supply Current, Standby Mode			10	μΑ	Output Hi-Z
Frequency Stability			±20 to ±50	ppm	See Note 1 below
Operating Temperature Range	-20		+70	°C	As specified
	-40		+85		As specified
Output Logic 0, V <sub>OL</sub>			0.1 V <sub>DD</sub>	V	
Output Logic 1, V <sub>OH</sub>	0.9 V <sub>DD</sub>			V	
Output Load			15	pF	See Note 2 below
Duty Cycle	45		55	%	measured 50% of V <sub>DD</sub>
Rise and Fall Time			15	ns	measured 10/90% of V <sub>DD</sub>

#### Notes:

For specifications other than those listed, please contact sales.

# **Output Enable / Disable Function**

Parameter	Min.	Тур.	Max.	Units	Notes
Input Voltage (pin 1), Output Enable	0.7 V <sub>DD</sub>			V	or open
Input Voltage (pin 1), Output Disable (low power standby)			0.3 V <sub>DD</sub>	V	Output is Hi-Z
Internal Pullup Resistance		470		kΩ	
Output Disable Delay			100	ns	
Output Enable Delay			10	ms	

# **Absolute Maximum Ratings**

Parameter	Min.	Тур.	Max.	Units	Notes
Storage Temperature	-55		+125	°C	

For the latest product information visit: http://www.pericom.com/products/timing/oscillators/KN1.8/

For test circuit go to: <a href="http://www.pericom.com/pdf/sre/tc\_cmos2.pdf">http://www.pericom.com/pdf/sre/tc\_cmos2.pdf</a>

For soldering reflow profile and reliability test ratings go to: http://www.pericom.com/pdf/sre/reflow.pdf

For tape and reel information go to: <a href="http://www.pericom.com/pdf/sre/tr\_7050\_xo.pdf">http://www.pericom.com/pdf/sre/tr\_7050\_xo.pdf</a>



As specified. Stability includes all combinations of operating temperature, load changes, rated input (supply) voltage changes, initial calibration tolerance (25°C), aging (1 year at 25°C average effective ambient temperature), shock and vibration.